# Annex I, Part 4

# MANUAL FOR QUEST3+ ONLINE SUBMISSION FOR COSMETIC NOTIFICATION

This manual explains step-by-step instruction to conduct the cosmetic online submission including application for the listing of new cosmetic ingredient, cosmetic manufacturer, assembler and importer, Certificate of Free Sales and notification exemption for market sampling and in-house evaluation.

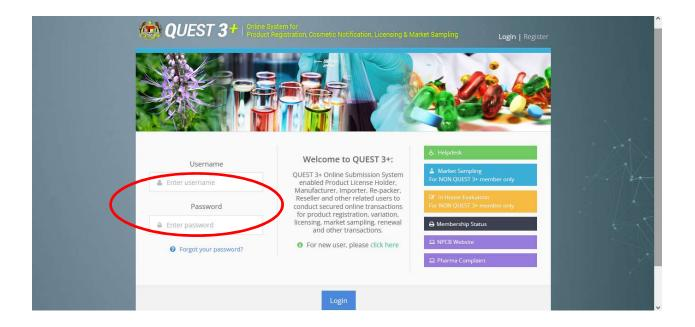
#### TABLE OF CONTENT

	Content	Page
1)	New Notification Submission	2
	Not Listed Local Manufacturer and Local Primary Assembler	9
	Not Listed Foreign Manufacturer/Foreign Primary Assembler/ Local	10
	Secondary Assembler/ Foreign Secondary Assembler/ Importer/ Distributor	
	Not Listed Substance	14
2)	Notification Renewal	21
3)	Notification Withdrawal	22
4)	Notification Changes	23
5)	Notification Note	24
6)	Application for Certificate of Free Sale (CFS)	25
7)	Permit Application for Market sampling and In House Evaluation	29
8)	Search Section	34
	i. Notification Status	34
	ii. Payment History	35
	iii. Cosmetic Substance	37

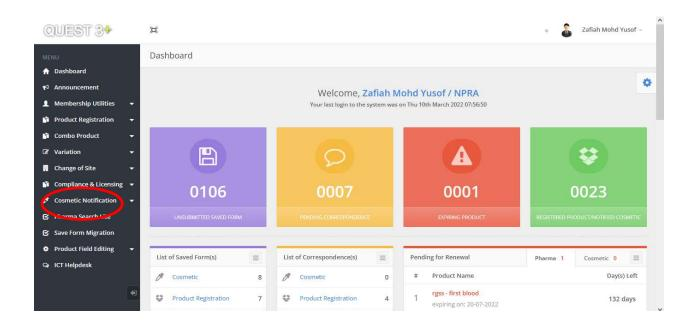
#### 1) New Notification Submission

**Step 1**: Click on **Registered User** to login. Key in the username and password, then Click **Login.** 

For example: Username: Ariel Password: Quest3plus

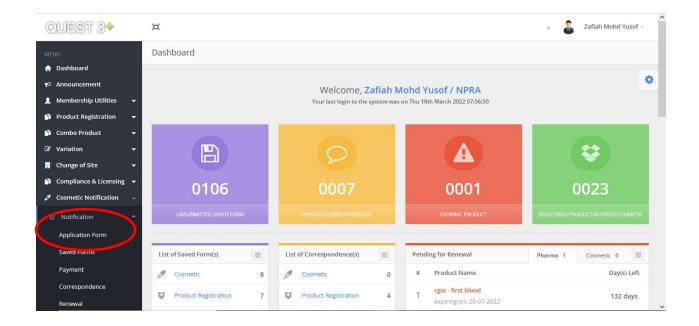


# **Step 2:** Click on **Cosmetic Notification** to proceed with cosmetic notification online submission.

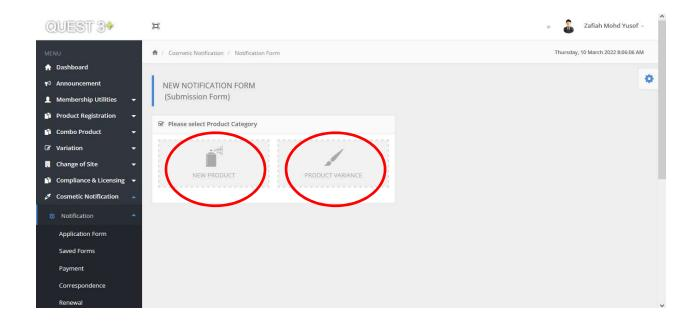


Note: All information keyed-in in each section will be automatically saved. You can view the information in the **Saved Form**. The information will be kept for 30 calendar days.

# **Step 3:** Click on **Notification** and then **Application Form** to proceed with new notification submission.



# Step 4: Select product category i.e. New Product or Product Variance to proceed



# Step 5:

# Section A = Company Details

The information in this section is automatically retrieved from the Quest Membership's details.

QUEST 3+	(m)			•	&	
MENU	♠ / Cosmetic Notification / Notification Form /	New Product			Monday, 22 August	2016 2:38:11 PM
Membership Utilities     Cosmetic Notification	NEW NOTIFICATION FORM (Notification Form For New Product	)				٥
🖾 Notification 🔺			Section A - B	Section C - F	Section G - H	Section I
Application Form Saved Forms	Section A : COMPANY DETAILS					
Payment Correspondence		Particular of cosmetic notificat	ion holder			
Renewal	Business Reg. No.					
Withdrawal	Company Name					
Notification Changes Notification Note	Company Address					
里 Certificate of Free Sale ▼	Telephone No.					
豊 Permit Application 🛛 👻	Fax No.					
Q Search 🚽		<ul> <li>Particulars of person representing th</li> </ul>	e local company			
+	Person Name					
	MyKad No. / Passport No.					
	Designation					
	Mobile No.					
	Email Address					

#### Step 6:

#### Section B = Particulars of Product

Complete each field in this section, then click Next.

QUEST 3+	ц	<ul> <li>Zafiał</li> </ul>	n Mohd Yusof +
MENU 🛧 Dashboard	Section B : PARTICULARS OF PRODUCT		
📢 Announcement			\$
👤 Membership Utilities 🛛 👻	Please complete product particulars below and proceed accordingly.		
🛐 Product Registration 🛛 👻	Product Name *		
👔 Combo Product 🛛 👻	(Product Name shall include trade mark/brand name together with an invented name. Example: ABC Whitening Cream)		
🕼 Variation 🗸 🗸			
🛃 Change of Site 🛛 🔫	Product Type *		
🛐 Compliance & Licensing 👻			
🖋 Cosmetic Notification 🔺	Skin whitening products/Skin brightening products 🔹		
🕑 Notification 🔺	Product Presentation *		
Application Form	Single Product 👻		
Saved Forms			
Payment	Next		
Correspondence			
Renewal			~

Note: A message will be prompted if the same product name is entered twice.



Step 7:

# Section C = Particulars of Manufacturer(s)/Assembler(s)

Click on the column to search for the name and address of the manufacturer/ assembler from the database. Then, select the manufacturer's name from the search result and click **Add.** 

You may include more than one manufacturer/ assembler.

MENU	Section C: PARTICULARS OF	MANUFACTURER(5) / ASSEMBLER(5)	
✿ Dashboard			
1 Membership Utilities 🔹	A manufacturer is a compan	which is engaged in any process carried out in the course of making the cosmetic products. The manufa	cturing process includes
🖉 Cosmetic Notification 😤	all operations of purchase o	starting materials, bulk intermediates and products, formulation and production (such as grinding, mixin	
C Notification	packaging), quality control, r	lease storage and distribution of cosmetic products and the related controls.	
Application Form		pany which is engaged only in a process of enclosing the product in a primary/immediate container w	hich is labelied or to be
Saved Forms	labelled before the product i	sold or supplied in it.	
	Secondary Assembler		
Payment		propany which is engaged only in process of labelling the product container where the product is already product which is already enclosed in its labelled primary container into carton which is labelled or to	
Correspondence	product is sold or supplied.	product which is an easy direction in its intention primary container into an one which is intention to	the interaction operated white
Renewal			
Withdrawal			
Notification Changes	A Note if manufacturer / a	sembler / importer / distributer / substance name is not available, please click 'NOT LISTED' to proceed.	
	C House a management of the		
Notification Note		Manufacturer(s) Information	
🚆 Certificate of Free Sale 🔹	Manufacturer Type	Local Manufacturer 💦 Foreign Manufacturer	
🕱 Permit Application 💌	Local Manufacturer Name *		
Q Search 🗸	- Click here to search -	Add Add	Noclusted
w sentor			
	Company Name	Company Address	Action
112	No Record		
		Assembler(s) Information (if applicable)	
	Assembler Type	Local Primary Assembler (LPA) Local Secondary Assembler (LSA) Foreign Primary Assembler (FPA) Foreign Secondary Assembler (FSA)	
	Local Primary Assembler Name		
	- Click here to search -	· Add	Nettisted
			Here could
	Company Name	Company Address	Type Action
	No Record		

# Step 7 (optional):

#### i) Local Manufacturer and Local Primary Assembler

If the information of the Local Manufacturer/Local Primary Assembler is not available in the database, please contact the, Centre of Compliance and Quality Control NPRA.

Only Local Manufacturer/Local Primary Assembler with verified Good Manufacturing Practice (GMP) status by NPRA is listed in the database.

QUEST 3*	н		۰.	Zafiah Mohd Yusof -
UENU				TED' to proceed.
				Hot Listed
				Action
	FORTUNE LABORATORIES SDN BHD	WISMA FORTUNE NO. 4, JALAN 16/13 40200 SHAH ALAM SELANGOR MALA X	VCIA,	Remove
		me which is not listed in the database, kindly nd Licensing Center, NPCB to obtain GMP status otification.	ole) ndary Assembler (LSA) condary Assembler (FSA)	
				Not Listed
				Type Action
	Section D : PARTICULARS OF IMPORTER			
				Not Listed
	Company Name	Company Address		Action

# ii) Foreign Manufacturer/Foreign Primary Assembler/Local Secondary Assembler/Foreign Secondary Assembler/Importer/Distributor

If the name of manufacturer/ assembler is not available in the existing database, click **Not Listed** and complete the information required in the pop-up page, then click **Submit**.

For Foreign Manufacturer and Foreign Primary Assembler, it is mandatory to attach the GMP certificate or equivalent to prove the GMP status.

					- 8	Zafiah Mehd Yusof -
mannacturer type	Application of Not Listed Fo	reign Manufacturer		×		
	Company Name		Registration No.			Norteau 🕴 🙀
	Address 1					Action
	Address 2					
	Postcode	Country				
	Office No.	AFGHANISTAN	Email	(PS)		
						Action
	Supporting Document (GMP of manufacturer and assambler. - Mandatory for manufacturer and pr - File type * jpg or * pdf only. File size	imary assembler.				
Section D (PART)	Choose File	Please Select A File				
	Close Submit					

Step 8:

# Section D: Particulars of Importer(s), (if applicable)

If applicant appoints one or more importers, kindly fill in the information in this section.

# Section E: Particulars of Distributor(s), (optional)

Click on the column to search for the name and address of the Importer/Distributor from the database. Then, select the manufacturer's name from the search result and click **Add**.

QUEST 3+				6
ENU				
Dashboard	Section D : PARTICULARS OF IMPO	RTERS (For imported product only)		
Membership Utilities				de la companya de la
Cosmetic Notification	Name of Importer			
S Notification	- Click here to search		* Add	
Application Form	Company Name	Company Address		Action
Saved Forms				
Payment				
Correspondence	Section E : PARTICULARS OF DISTR			
Renewal	Name of Distributer			
Withdrawal	- Click here to search		Add	Not Listed
Notification Changes				CARL DECEM
Notification Note	Company Name	Company Address		Action
Certificate of Free Sale	No Record			

# Step 9:

#### Section F = Product Formulation

Please read the details, then tick the declaration boxes before you proceed to fill in the information for the ingredients.

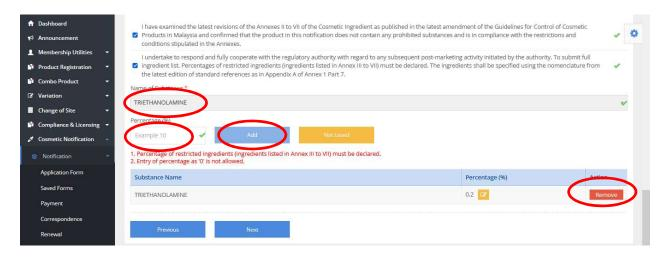
<ul> <li>Announcement</li> </ul>	Polytics and confirmed the latest revisions of the Annexes II to VII of the Cosmetic Ingredient as published in the latest amendment of the Guidelines for Control of Cosmetic of Apoluts in Malaysia and confirmed that the product in this notification does not contain any prohibited substances and is in compliance with the restrictions and only of the Annexes.	• •
Membership Utilities     Product Registration     Combo Product	undertake to respond and fully cooperate with the regulatory authority with regard to any subsequent post-marketing activity initiated by the authority. To submit full gredients list, Percentages of restricted ingredients (ingredients listed in Annex III to VII) must be declared. The ingredients shall be specified using the nomenclature from the latest edition of standard references as in Appendix A of Annex 1 Part 7.	1
☑ Variation     ▼       ☑ Change of Site     ▼	TRIETHANOLAMINE	V
<ul> <li>Compliance &amp; Licensing</li> <li>Cosmetic Notification</li> </ul>	Percentage (%) Example 10 Add Nor Lexed	
Notification +	<ol> <li>Percentage of restricted ingredients (ingredients listed in Annex III to VII) must be declared.</li> <li>Entry of percentage as '0' is not allowed.</li> </ol>	
Application Form	Substance Name Percentage (%) Action	
Saved Forms Payment	TRIETHANOLAMINE 0.2 🖬 Remov	e
Correspondence Renewal	Previous Next	

#### Step 10:

Click on the column to search the name of substance from the database. Select the substance from the search result.

Fill in the percentage (%) of the substance used in the product formulation in the designated column. This information is mandatory for substances listed in Annex III-VII.

Click **Add** to include the substance in the formula list. To remove the substance, click **Remove**.



Note: Repeat Step 10 to include other substances to complete the formula list.

# Step 10 (optional):

Click **Not Listed** if the substance is not available in the existing substance list. Fill in the required information, then click **Submit**.

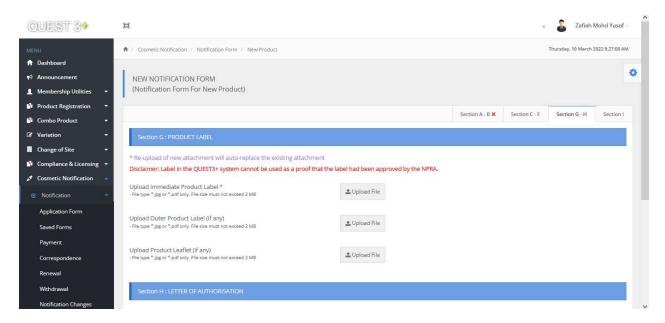
MENU	No Record		
💄 Membership Utilities 📼			
🖉 Cosmetic Notification 🖂	Section F : PRODUCT FORMULATION		
B Notification			
Application Form	Please read and tick the boxes to proceed.		
Saved Forms	Application of Not Listed Substance	×	
Payment Correspondence	Please key-in the details of new substance and click submit button. Prior approval fro required for inclusion of new substance. Please check your request status in List Cost Substance after 1-3 working days.	the latest amendmen fication does not con unnexes.	
Renewal	Substance / INCI CAS No. (if any)	it post-marketing act nts listed in Annex III	
Withdrawal		standard references	
Notification Changes	Ni Technical / Others Name (if any)		
Notification Note	rechnical / Others Name (if any)		
📱 Certificate of Free Sale 🛛 🖛	Pe		
🖳 Permit Application 🛛 👻	Close Submit		
Q. Search 👻			

**Note:** A message will be prompted if similar substance had been applied before by other user or already in the system.

Substance / INCI	
water	×

# Step 11:

# Section G = Product Label



Click **Upload File** to upload the label. Click **Choose File** to search the file, then click **Upload.** 

The system will automatically replace the existing attachment when a new document is uploaded.

# Section H = Letter of Authorisation/Letter of Declaration

#### Definition:

#### Letter of Authorisation (LOA)

- A letter is issued by the product owner authorising the Cosmetic Notification Holder (CNH) to notify the list of products and brands with the NPRA and to be responsible for all matters pertaining to product notification.

#### Letter of Declaration

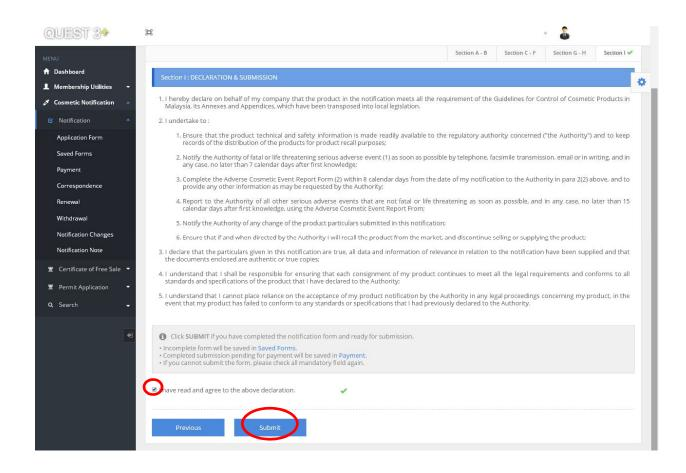
- A letter is produced by the CNH which state the ownership of brand name including the list of products or brands for product notification with the NPRA and be responsible for all matters pertaining to product notification.
- **Note**: If relevant, please attach Contract Manufacturing Appointment and Acceptance Letter.

earch	•	Letter of Authonisation/Declaration * - File type * type or * pdf only. File see must not exceed 2 MB	± Upinad File
		Letter of Contract Manufacturing Appointment and Acceptance (if any) - Filetype * app or * pat only. File tios must not exceed 2 MB	🕭 Upinant File

#### Step 12:

#### Section I: Declaration & Submission

Read the content then tick the declaration box i.e. **I have read and agree to the above declaration** to complete the application submission.



# Step 13:

# Saved Form

The saved data is available in **Saved Form**. The information can still be edited at this stage by clicking the **Edit** or **Delete** button.

ashboard	🕈 / Cosmetic Notificati	on / Saved Form		Мо	nday, 22 August 2016 4:02:11 F
Iembership Utilities - osmetic Notification - Notification -			vill be kept up to 30 calendar days or	nly. Failure to delete or submit your pr	roduct within 30 days
Application Form	🕑 Saved Form List				
Saved Forms Payment	Copy CSV Exce	l PDF Print		Search:	
Correspondence	Reference No.	A Saved Date	Product Name	Product Category	Action
Renewal	2010070000061-P	16-08-2016		New Product	Edit Delete
Withdrawal	2010070004144-P	18-08-2016		New Product	Edit Delete
Notification Changes	2012100000855-P	16-08-2016		New Product	Edit Delete
Notification Note	2016040004045-P	16-08-2016		New Product	Edit Delete
Certificate of Free Sale 🛛 🔫	2016080005162-P	16-08-2016		New Product	Edit Delete
Permit Application 🛛 👻	2016080005166-P	17-08-2016		New Product	Edit Delete
Search 🗸	2016080005171-P	16-08-2016		New Product	Edit Delete
	2016080005204-P	03-08-2016		New Product	Edit Delete
	2016080005520-P	11-08-2016		New Product	Edit Delete
	2016080005831-P	04-08-2016		New Product	Edit Delete

#### Step 14:

#### Payment

The completed form that has been submitted for payment is available at **Payment** section.

Please tick the box to select for product(s) then click **Pay** to proceed with payment.

#### Mode of payment:

Payment can be made via Personal Account (B2C), Corporate Account (B2B) or Credit Card.

If applicant decided to delete the application before proceed for payment, kindly withdraw the application at **Withdrawal** section.

QUEST 3+	я	<ul> <li>Zafiah Mohd Yusof -</li> </ul>
MENU	A / Cosmetic Notification / Payment	Thursday, 10 March 2022 8:29:49 AM
🏫 Dashboard		
📢 Announcement	Notes:	0
👤 Membership Utilities 🔹	<ol> <li>All products saved in the PAYMENT will be kept up to 30 calendar days only.</li> <li>The processing fee for each Cosmetic Notification is RM50.</li> </ol>	
Product Registration	3- All payment made for PROCESSING FEE is not refundable.	
🐴 Combo Product 🔹	4- If payment receipt could not be printed, kindly retrieve the payment receipt from Payment History. 5- If you want to delete the notification, kindly withdraw the notification at WITHDRAWAL menu.	
☑ Variation -	6- ONLY 10 PRODUCTS CAN SELECT IN ONE RECEIPT.	
🚦 Change of Site 🛛 👻		
🗳 Compliance & Licensing 👻	🕑 Payment List	
🖋 Cosmetic Notification 🔹	New Notification Notification Changes Notification Renewal	
Notification	Copy Excel CSV PDF Print Show 50 v entries	Search:
Application Form		
Saved Forms	Select A Submission Date Reference No. Product Name	Product Category
Payment		
Correspondence	No data available in table	
Renewal		
Withdrawal		
Notification Changes	Showing 0 to 0 of 0 entries	U.S. C.

#### Step 15:

#### Correspondence

Applicant can check any enquiries or supporting documents needed by NPRA pertaining to the submitted notification in the **Correspondence** section. The officer-in-charge will write the remarks in **Section I** and applicant are required to reply accordingly for the notification screening to proceed.

Þ þ, 2 ♠ / Cosmetic Notification / Correspondence Thursday, 29 September 2016 2:39:57 PM ard 1 Membership Utilities 🕑 Correspondence List netic Notifi Copy CSV Excel PDF Print Search: Notification Correspondence No. \* Reference No. Product Name Correspondence Date Evaluator Aging 2016080005564-P 29-09-2016 NUR DIYANA CHE ISMAIL 0 test 22 Saved Forms Payment Showing 1 to 1 of 1 entries Correspondence Notification Changes Notification Note 🚆 Certificate of Free Sale 🔻 Permit Application Q Search Zafiah Mohd Yusof -QUEST 39 E ♠ / Cosmetic Notification / Notification Correspondence Thursday, 29 September 2016 4:58:50 PM A Dashboard ٥ 1 Membership Utilities NOTIFICATION CORRESPONDENCE (Correspondence For New Product) A Cosmetic Notification Section C - F Section G - H Section A - B Section I Correspondence Ref No. Remark Date Please resubmit Letter of Authorization 2016-09-29 14:29:34 Reply to Officer remark here

Click on the Correspondence No. to proceed.

# 2) Notification Renewal

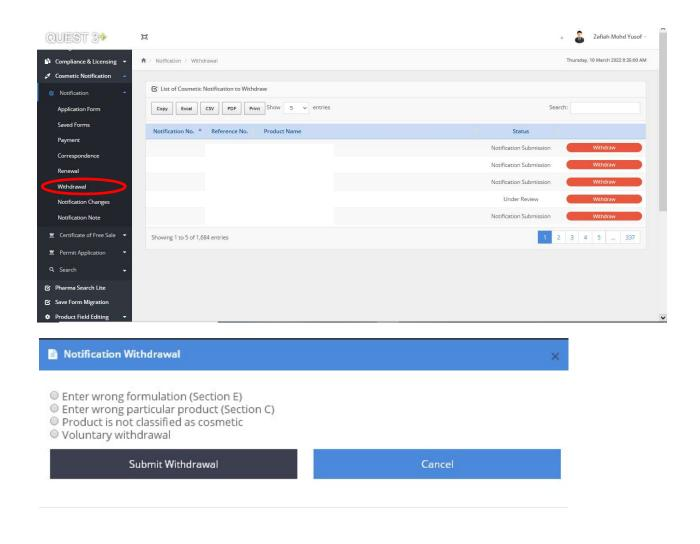
To renew the product notification, please go to **Renewal** section to view the product that is expiring. Select the product, then proceed with payment.

QUEST 3+	🛱 🕹 Zafiah Mohd Yusof -	^
MENU	🔶 / Cosmetic Notification / Renewal Thursday, 10 March 2022 8:32:24 AM	
🕈 Dashboard		
Announcement	Notes:	\$
👤 Membership Utilities 🛛 👻	The following cosmetic notification(s) must be renewed one week before the expiry date. Please select cosmetic notification(s) to be renewed. Kindly ensure that any changes related to the cosmetic product are updated via "Notification Changes" before proceeding with the renewal process.	
Product Registration *	e na comarch and a handle un terminente a na Gar a succe h accord un un contrar h accord	
🎦 Combo Product 🛛 👻		
🕼 Variation 🗧 🛨	☑ List of Cosmetic Notification expiring within 90 Days	
🚦 Change of Site 🛛 👻	Copy Excel CSV PDF Print Show 25 v entries Search:	
Compliance & Licensing -		
🖋 Cosmetic Notification 🔺	Select Expiry Date Reference No. Notification No. Product Name Expire in (days)	
S Notification		
Application Form	No data available in table	
Saved Forms		
Payment	Showing 0 to 0 of 0 entries	
Correspondence	auguud a ca a a ann ca	
Renewal		
Withdrawal		
Notification Changes		

# 3) Notification Withdrawal

All application applied (notified, under review & pending payment) by CNH, will be listed in this section.

To withdraw any product notification, please go to the **Withdrawal** section. Select the product, then click **Withdraw**. A pop-up page will appear and applicant must tick the reason for withdrawal and then click **Submit Withdrawal**.



# 4) Notification Changes

#### Definition:

#### Type 1 change:

- Changes that only require amendments to the current notification. No charge is imposed and the notification number remains the same.

#### Type 2 change:

- Changes that require a new notification and is subjected to RM 50.00 processing fee. A new notification number will be issued to the product.

To make any changes on the notified product, select the type of changes required.

QUEST 3+	<b>H</b>	• 🎄	
MENU	Notification Changes		
Membership Utilities     Cosmetic Notification     Notification	Importance Notice 1. Please submit NEW NOTIFICATION if the notification has expired. 2. No processing fee for Type 1 changes 3. Processing fee for Type 2 changes is RM50.00. A new notification number will be generated if the product is notified. List of changes		¢
Application Form Saved Forms	1 Brand Name	Type 2 New NOT & Rm50	
Payment	2 Company change due to change of distribution rights	Type 2 New NOT & Rm50	
Correspondence	3 Intended use	Type 2 New NOT & Rm50	
Renewal	4 Product Name	Type 2 New NOT & Rm50	
Withdrawal	5 Product Type	Type 2 New NOT & Rm50	
Notification Changes	6 Formulation	Type 2 New NOT & Rm50	
Notification Note	7 Manufacturer and / or assembler (name and/or address)	Type 2 New NOT & Rm50	
🚆 Certificate of Free Sale 🔻	8 Product presentation (single product, palettes in arange)	Type 1 Amendment only	
🚆 Permit Application 🛛 👻	9 Name and/or address of company without change of distribution rights (* <i>Please call NPCB for changes</i> )	Type 1 Amendment only	
Q Search 🗸	10 Person representing company	Type 1 Amendment only	
	11 Product labels	Type 1 Amendment only	
<b>+</b>	12 Importer / Distributor	Type 1 Amendment only	
	13 Letter of Authorisation / Letter of Declaration / Letter of Contract Manufacturing Appointment and Acceptance	Type 1 Amendment only	
	NOTIFICATION CHANGES (Submission Form)		

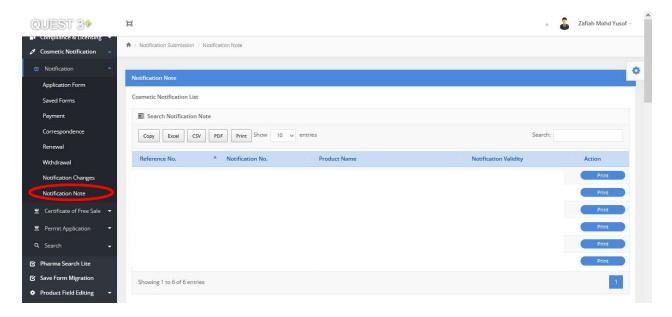
# 5) Notification Note

The notification note is only available for notified cosmetic product.

Go to main menu, then click **Notification Note** section to view/print the Notification Note of the notified cosmetic product.

Click Search to display the list of notified cosmetic products.

Click **Print** to print the note.



# 6) Application for Certificate of Free Sale (CFS)

Step 1: Applicant can only apply CFS for notified product. To apply, click Apply CFS.

QUEST 3+	Ξ	· 🎍
MENU	♠ / Certificate Of Free Sale (CFS) / CFS Application	
🏫 Dashboard		
💄 Membership Utilities 🛛 🔫	Cosmetic Notification List	0
🖉 Cosmetic Notification 🔺		
🛚 Notification	Search Notification	
Certificate of Free Sale	Show 5 • entries	Search:
Application	Reference No. 🔺 Notification No. 🔹 Product Name No	tification Validity Action
Status	2010070004144-P	Apply CFS
Payment		
Payment History	Showing 1 to 1 of 1 entries	1
🚆 Permit Application 🛛 👻		
Q Search 🗸		
43		

**Step 2:** Answer all the questions and click on the respective manufacturer of the notified product. Applicant can also include product variance in the same certificate.

Membership Utilities     Notification No.       Cosmetic Notification     Product Name       % Notification     Holder	ENU Defense No	
Membership Utalizes  Commit Natification Commit Natification Commit Natification Commit Natification Commit Nation	Dashboard	
Search     A3. Do you want to declare full product formulation in CF5?     A3. Do you want to declare full product formulation in CF5?     A4. Do you want to declare full product formulation in CF5?     A5. Please specify the country to be exported.     Yes:     A5. Please confirm the details of the manufacturer(s) to be printed on the certificate*     Manufacturer(s)     Address     Numberger Str. 2 Stein Stein     Numberger Str. 2 Stein Stein	Membership Utilities - Notification No.	
<ul> <li>Notification</li> <li>A L is this product being marketed in the exporting country?</li> <li>A L is this product being marketed in the exporting country?</li> <li>A L is this product being marketed in the exporting country?</li> <li>Yes</li> <li>No</li> <li>Unknown</li> <li>Unknown<!--</th--><th>Cosmetic Notification A Product Name</th><th></th></li></ul>	Cosmetic Notification A Product Name	
Application Surves Payment Payment History Permit Application A Search A Jo Dyou want to declare full product formulation in CFS? No A Search A Jo Dyou want to declare full product formulation in CFS? No A Search A Jo Permit Application A Jo Search A Jo Permit Application A Jo Permit Applicati	B Notification	
Application Succes Payment Payment Payment Payment Payment Payment A3. Do you want to declare full product formulation in CF57 Search  A3. Do you want to declare full product formulation in CF57 Yes No  A5. Please confirm the details of the manufacturer(s) to be printed on the certificate*  A5. Please confirm the details of the manufacturer(s) to be printed on the certificate*  A5. Please confirm the details of the manufacturer(s) to be printed on the certificate*  A5. Please confirm the details of the manufacturer(s) to be printed on the certificate*  A5. Please confirm the details of the manufacturer(s) to be printed on the certificate*  A5. Please confirm the details of the manufacturer(s) to be printed on the certificate*  A5. Please confirm the details of the manufacturer(s) to be printed on the certificate*  A5. Please confirm the details of the manufacturer(s) to be printed on the certificate*  A5. Please confirm the details of the manufacturer(s) to be printed on the certificate*  A5. Please confirm the details of the manufacturer(s) to be printed on the certificate*  A5. Please confirm the details of the manufacturer(s) to be printed on the certificate*  A5. Please confirm the details of the manufacturer(s) to be printed on the certificate*  A5. Please confirm the details of the manufacturer(s) to be printed on the certificate*  A5. Please confirm the details of the manufacturer(s) to be printed on the certificate*  A5. Please confirm the details of the manufacturer(s) to be printed on the certificate*  A5. Please confirm the details of the manufacturer(s) to be printed on the certificate*  A5. Please confirm the details of the manufacturer(s) to be printed on the certificate*  A5. Please confirm the details of the manufacturer(s) to be printed on the certificate*  A5. Please confirm the details of the manufacturer(s) to be printed on the certificate*  A5. Please confirm the details of the manufacturer(s) to be printed on the certificate*  A5. Please confirm the details of the manufacturer(s) to be pri	Certificate of Free Sale A1 Is this product being marketed in the exporting country?	42. Is the product going to be exported using different name?
Nume   Payment   Poyment History     A. Do you want to declare full product formulation in CF5?   A. Do you want to declare full product formulation in CF5?   Yes   Yes   No   If yes, please specify the country to be exported.   Permit Application   A. Do you want to declare full product formulation in CF5?   A. Do you want to declare the country to be exported?   Yes   No   If yes, please specify the country to be exported.   Please Select -   A. Please confirm the details of the manufacturer(s) to be printed on the certificate*   Manufacturer(s)   A. W Faber Castell Cosmetics GmbH   Numberger Str. 2 Stein Stein D-90546 GERMANY		
Payment   Payment History		O No
Pormet History   Permit Application   A3. Do you want to declare full product formulation in CF5?   Vs:   No   If yes, please specify the country to be exported? • Yes • No If yes, please specify the country to be exported? • Yes • No If yes, please specify the country to be exported? • Yes • No If yes, please specify the country to be exported? • Yes • No If yes, please specify the country to be exported? • Yes • No If yes, please specify the country to be exported? • Yes • No If yes, please specify the country to be exported? • Yes • No If yes, please specify the country to be exported? • Yes • No If yes, please specify the country to be exported? • Yes • No If yes, please specify the country to be exported? • No If yes, please specify the country to be exported? • No If yes, please specify the country to be exported? • No If yes, please specify the country to be exported? • No If yes, please specify the country to be exported? • No If yes, please specify the country to be exported? • No If yes, please specify the country to be exported? • No If yes, please specify the country to be exported? • No If yes, please specify the country to be exported? • No If yes, please specify the country to be exported? • No If yes, please specify the country to be exported? • No If yes, please specify the country to be exported? • No If yes, please specify the country to be exported? • No If yes, please specify the country to be exported? • No • No • No • No • No • Output • Output • Output • Output		If yes, please specify the product name to be exported.
A3. Do you want to declare full product formulation in CFS? Yes No A3. Do you want to declare full product formulation in CFS? No Hyes, please specify the country to be exported? Pres No Hyes, please specify the country to be exported? A4. Do you want to declare the country to be exported? Pres No Hyes, please specify the country to be exported? A4. Do you want to declare the country to be exported? A4. D		Specify here
Yes     No     Yes     No     If yes, please specify the country to be exported.     □ - Please Select      AS. Please confirm the details of the manufacturer(s) to be printed on the certificate*  A.S. Please confirm the details of the manufacturer(s) to be printed on the certificate*  A.W Faber Castell Cosmetics GmbH     Nurnberger Str. 2 Stein Stein     D-90546 GERMANY	🗶 Permit Application 🛛 👻	
No If yes, please specify the country to be exported. — Please Select A5. Please confirm the details of the manufacturer(s) to be printed on the certificate*   Manufacturer(s) Address   AW Faber Castell Cosmetics GmbH Numberger Str. 2 Stein Stein   D-90546 GERMANY		
A5. Please confirm the details of the manufacturer(s) to be printed on the certificate*  A5. Please confirm the details of the manufacturer(s) to be printed on the certificate*  Manufacturer(s) Address A.W Faber Castell Cosmetics GmbH D-90546 GERMANY		
A5. Please confirm the details of the manufacturer(s) to be printed on the certificate*  A5. Please confirm the details of the manufacturer(s) to be printed on the certificate*  Manufacturer(s) Address A.W Faber Castell Cosmetics GmbH D-90546 GERMANY		If yes please specify the country to be exported
A5. Please confirm the details of the manufacturer(s) to be printed on the certificate*          Manufacturer(s)       Address         Image: A.W Faber Castell Cosmetics GmbH       Nurnberger Str. 2 Stein Stein D-90546 GERMANY		
Manufacturer(s)     Address       A.W Faber Castell Cosmetics GmbH     Numberger Str. 2 Stein Stein D-90546 GERMANY		Please Select 👻
Manufacturer(s)     Address       A.W Faber Castell Cosmetics GmbH     Numberger Str. 2 Stein Stein D-90546 GERMANY		
A.W Faber Castell Cosmetics GmbH D-90546 GERMANY	A5. Please confirm the details of the manufacturer(s) to be printed o	n the certificate*
A.W Faber Castell Cosmetics GmbH D-90546 GERMANY	Manufacturer(s)	Address
A.W Faber Castell Cosmetics GmbH D-90546 GERMANY	wanta according	
	A.W Faber Castell Cosmetics GmbH	

Step 3: When the form is complete, click Submit & Pay.

A6. Please specify the number of CFS(s) copies required
C .
Submit & Pay Close

**Step 4:** To proceed with payment, select method of payment as below or applicant may make payment later or bulk payment at **Payment** menu.

ubmitted. X
plication Service
lease select payment method or to make a bulk payment, 1u
or to make a bulk payment,
or to make a bulk payment,

Step 5: To check the status of CFS application, click Status.

QUEST 3+	Ħ	<ul> <li>Zafiah Mohd Yusof -</li> </ul>
MENU	♠ / Certificate of Free Sale (CFS) / CFS Application Status	
✿ Dashboard		0
📢 Announcement	CFS Application Status	v
Membership Utilities	•	
Product Registration	Search CFS Status	
📫 Combo Product	Show 5 v entries Print	Search:
Variation	CES Reference No.     CES No.     Notification No.     Droduct Name     Daument Date	
. Change of Site	CFS Reference No. CFS No. Notification No. Product Name Payment Date	Status
Compliance & Licensing	•	View
🖋 Cosmetic Notification		View
😰 Notification	•	View
🚆 Certificate of Free Sale		View
Application		View
Status	Showing 1 to 5 of 13 entries	1 2 3
Payment		
Payment History		
🚆 Permit Application	•	

**Step 6:** All application that has outstanding payment will be listed under **Payment List**. Applicant can make the payment or make bulk payment from this list. The application will be kept up to 30 calendar days only.

Membership Utilities 🛛 👻	A / Certificate of Free Sale / Payment				Thursday, 10 March 2022	8:47:10 AM
Product Registration 🔫						
🕯 Combo Product 🛛 🔫	Notes:					4
🕈 Variation 🛛 🔫	1- Product(s) saved in the CERTIFICATE OF FREE 2- Please select product to proceed with payme			are carried by MODA		
Change of Site 👻	3- The processing fee is RM50 for each CFS.	end once payment is conin-	med, the CPS application will be j	Drocessed by NERA		
Compliance & Licensing 👻	<ul> <li>4- Processing fee IS NOT REFUNDABLE.</li> <li>5- Payment receipt could not be printed, kindly</li> </ul>	retrieve the payment recei	pt from CFS Pavment History.			
Cosmetic Notification	6- Only 10 products can select in one receipt.					
& Notification						
	🕑 Payment List					
🚆 Certificate of Free Sale 🔺	G replaced by					
Application	Show 50 v entries Print				Search:	
Status	Select   Submission Date	CFS Reference No.	Notification No.	Product Name		
Payment						
Payment History						
별 Permit Application 👻	Showing 1 to 1 of 1 entries					1
Q Search 👻						

*Guidelines for Control of Cosmetic Products in Malaysia-Second Edition Annex I, Part 4- August 2022*  **Step 7:** If payment receipt could not be printed, it can be retrieved from **Payment History**. Please click on the Receipt button to re-print the payment receipt.

QUEST 3*	A					• 🤷 Za	fiah Mohd Yusof -
. Change of Site 🔹			*				
👫 Compliance & Licensing 👻	Payment History List						
🖋 Cosmetic Notification 🔺	Show 10 v entries 1	Print				Search:	٥
C Notification -		1	1				_
🚆 Certificate of Free Sale 🔺	CFS Reference No.	Notification No.	Voucher No.	Payment Date	Product Name	Payment Status	Action
Application	CPP16080024-P					SUCCESSFUL PAYMENT & SUBMITTED	Action -
Status	CPP16080024-P					SUCCESSFUL PAYMENT & SUBMITTED	Receipt
Payment	CPP16090125-P					UNSUCCESSFUL PAYMENT	Detail
Payment History	CPP16090329-P					UNSUCCESSFUL PAYMENT	Action -
🚆 Permit Application 🛛 🔫	CPP20120048-P					UNSUCCESSFUL PAYMENT	Action +
Q Search 🚽	Showing 1 to 5 of 5 entries						1
🕑 Pharma Search Lite							
Save Form Migration							
Product Field Editing							
Q. ICT Helpdesk							

# 7) Permit Application for Market sampling and In House Evaluation

#### i) Registered User

**Step 1:** To apply the permit, click **Application**. It is mandatory to fill in all the required information. Click **Add** to enter the product in the table.

Repeat the process to add more products.

QUEST 3+	Ħ			a Safiah Mohd Yusof -
🛃 Variation 👻		Product Particulars		
📒 Change of Site 🛛 👻		Product Particulars		
🛯 Compliance & Licensing 👻	1. Source of Product :			0
🖋 Cosmetic Notification 🍝	○ Imported Product ○ Locally Manufactured			
C Notification				
🚆 Certificate of Free Sale 🔫	2. Product Name			
	🖸 Example ABC Whitening Cream			
Permit Application	(Product name shall include trade mark/brand name togethe Whitening Cream)	r with an invented name. Example: ABC		
🕍 Market Sampling	(If you copy product name from other resource, kindly not in	clude white space at the beginning or the		
Application	product name would not be paste. Example: 'ABC Whitening	Cream', NOT as ' ABC Whitening Cream')		
Status				
III-House Evaluation 👻	3. Quantity to be imported/manufactured	4. Packaging Type		
	🖸 Quantity	Please Select	*	
Q Search 👻				
🕑 Pharma Search Lite	5. Pack Size	Per Unit	Add Items	
😰 Save Form Migration	weight/volume	Please Select	Add	
Product Field Editing				
Qr ICT Helpdesk	Notes: 1. If you wish to add product(s), please fill in the product 2. To remove the product, please click "REMOVE" bu			

**Step 2:** To complete the application, read the declaration content, tick the declaration box and click **Save and Close**. An auto-generated email will be sent to the applicant.



**Step 3:** Each product in one application will be reviewed individually. Click **Status** to check the status of permit application. Click **View** to view more details on the application.

QUEST 3+	141			· •	
	🏦 / Permit Application / Market	Sampling Status			
Dashboard					
Membership Utilities 🚽	Market Sampling Status				
Cosmetic Notification	How take				
3 Notification	Search Market Samplin	g Status			
Certificate of Free Sale	Show 5 🔻 entries			Search:	
Permit Application	MS No.	* Submission Date	Status	1 N.	
🕍 Market Sampling 🍡	201608000465	04-08-2016	Processed	View	
Application	201608000745	08-08-2016	Processed	View	
Status	201608001475	12-08-2016	Processed	View	
■In-House Evaluation 🚽	201609000845	07-09-2016	Processed	View	
Q Search -	201609003535	26-09-2016	Under Review	View	
	Showing 1 to 5 of 5 entries				1
					1.1

# ii) For Unregistered User

Step 1: To apply for permit, click Market sampling for Non Member Quest3+ only or In-House Evaluation for Non Member Quest3+ only.

6	QUEST 3+ Online S	vstem for Registration, Cosmetic Notification, Licensing & 1	Market Sampling Login   Regist	ter	^
			C CON		
	Username	Welcome to QUEST 3+:	& Helpdesk		
	🛔 Enter username	QUEST 3+ Online Submission System enabled Product License Holder, Magifacturar Important Proceeding	A Market Sampling For NON QUEST 3+ member only		
100000000	Password	Manufacturer, Importer, Re-packer Reseller and other related users to conduct secured online transactions for product registration, variation,	In House Evaluation For NON QUEST 3+ member only		
	Enter password	licensing, market sampling, renewal and other transactions.	Membership Status	$X_{i} = X_{i}$	
	Forgot your password?	6 For new user, please click here	NPCB Website     Pharma Complaint	lite dis X	
		Login			
	© Co	pyright 2015-2018 NPCB. All Rights Reserved.   Dis	claimer		2.

**Step 2:** Fill in all the information required and upload the company registration certificate then click **Save** to proceed with the application.

Company Name *		
Contract of Contract		
Phone No. *	Fax No. *	Email *
& Example 01361418151	Example 0389226777	🖀 Example abc@yahoo.com
Company Address *		

Step 3: Fill in all the information required. Click Add to include the product in the list.

Notes: 1. If you wish to add product(s), please fill 2. To remove the product, please click "RE			ld" but	ion.	- 14	^
1. Source of Product : O Imported Product O Locally Manufactured	(Product n invented r (If you cop space at ti	ct Name ample ABC Whitening Crean same shall include trade mark/b name. Example: ABC Whitening ( y product name from other reso he beginning or the product name ning Cream', NOT as ' ABC Whit	rand na Cream) ource, k ne woul	indly not include white d not be paste. Example:		
3. Quantity to be imported/manufactured		4. Packaging Type Please Select		÷		
5. Pack Size	Per Unit Please	Select	Å Y	Add Items Add		
List of Product(s)						
Product Name - No Record -	Quanti	ty Pack si	ze per	Unit		U

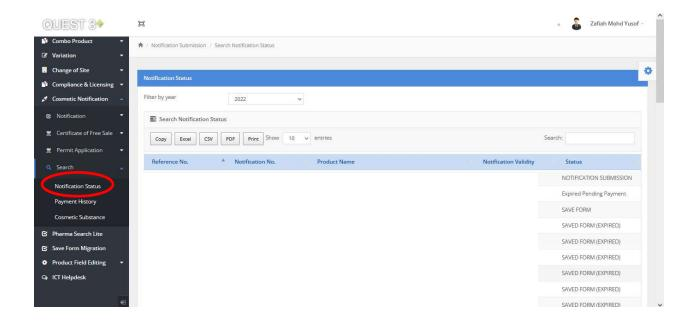
*Guidelines for Control of Cosmetic Products in Malaysia-Second Edition Annex I, Part 4- August 2022*  **Step 4:** To complete the application, read and tick the declaration before proceed for submission.

I hereby declare that the ingredients used in the product formulation are permitted under the current laws and regulations and will abide to all requirements of Guidelines for Control of Cosmetic Products in Malaysia.	
Submit Cancel	

# 8) Search section

#### i) Notification Status

The status of the all application or product notification can be viewed in the **Notification status** section. Fill in the details in any of the search criteria column to proceed with the search.

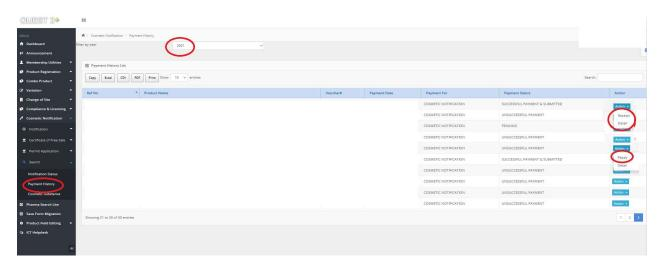


# ii) Payment History

All information related to payment such as unsuccessful payment, print payment receipt, print list of products and payment for unsuccessful payment can be done at this section.

**Step 1:** Repay/ Payment Receipt can be viewed in the **Payment History**. Select **Year** at Filter by Year and click **Details** for options.

Click **Receipt** to view receipt, **Repay** to Repay unsuccessful payment and **Details** to view more details.



NU	🕈 / Cosmetic Notification / Payment History					Thursday, 29 September 2016 4:34:09 P		
Dashboard								
Membership Utilities 🛛 🔫	🕑 Payment History							
Cosmetic Notification	Show 10 • ent	ries Copy CSV Excel PDF	Print			Search:		
8 Notification 🝷	Ref No. 🔺	Product Name	Voucher#	Payment Date	Payment For	Payment Status	Action	
Certificate of Free Sale 🔻	201007000061-P		16000404	04-08-2016	COSMETIC NOTIFICATION	SUCCESSFUL SUBMITTED	Details +	
Permit Application 👻	2010070000061-P		16002203	25-08-2016	COSMETIC NOTIFICATION	UNSUCCESSFUL PAYMENT	Details +	
Search	2010070001712-P		16004960	23-09-2016	COSMETIC NOTIFICATION	UNSUCCESSFUL PAYMENT	Details +	
Notification Status	2010070001885-P		1001152	12-08-2010	COSMETIC NOTIFICATION	BAYARAN TAMAT TARIKH	Repay	
Payment History	2010070004144-P		16005061	23-09-2016	COSMETIC NOTIFICATION	UNSUCCESSFUL PAYMENT	Details +	
Cosmetic Substance	2010080000354-P		16005503	28-09-2016	COSMETIC NOTIFICATION	UNSUCCESSFUL PAYMENT	Details +	
47								
	2010080000879-P		1000912	05-08-2010	COSMETIC NOTIFICATION	BAYARAN TAMAT TARIKH	Details -	
	2010080001365-P		1001152	12-08-2010	COSMETIC NOTIFICATION	BAYARAN TAMAT TARIKH	Details +	
	2010090002592-P		16002675	29-08-2016	COSMETIC NOTIFICATION	SUCCESSFUL SUBMITTED	Details +	
	2010100000562-P		16003030	30-08-2016	COSMETIC NOTIFICATION	UNSUCCESSFUL PAYMENT	Details 👻	

Step 2: Applicant can view the payment details by inserting the Voucher No. in the Search column, then click **Print.** 

	🕈 7 Cosmetic Notificat	ion / Payment History				Thursday, 29 Septembe	r 2016 4:43:57 PM
Dashboard							
Membership Utilities 🛛 🔻	🕑 Payment History	List					
Cosmetic Notification 🔺	Show 10 + ent	ries Copy CSV Excel P	Print			Search: 16000367	
3 Notification 🔫	Ref No.	Product Name	Voucher# *	Payment Date	Payment For	Payment Status	Action
Certificate of Free Sale 🔻	2016040004045-P		16000367	03-08-2016	COSMETIC NOTIFICATION	SUCCESSFUL SUBMITTED	Details 👻
Permit Application 👻	2016080005162-P		16000367	03-08-2016	COSMETIC NOTIFICATION	SUCCESSFUL SUBMITTED	
Search	2010080005102-P		10000367	03-08-2010	COSMETIC NOTIFICATION	SUCCESSFUL SUBMITTED	Details 👻
Notification Status	2016080005166-P		16000367	03-08-2016	COSMETIC NOTIFICATION	SUCCESSFUL SUBMITTED	Details 👻
	2016080005171-P		16000367	03-08-2016	COSMETIC NOTIFICATION	SUCCESSFUL SUBMITTED	Details +
Payment History Cosmetic Substance	2016080005355-P		16000367	03-08-2016	COSMETIC NOTIFICATION	SUCCESSFUL SUBMITTED	Details +

# iii) Cosmetic Substance

Applicant may check the availability and details of the substance in the database from this section. Enter the name or key word of the substance name in the Search column.

